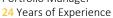
Rock Oak Core Growth Fund

FUND MANAGERS

Robert D. Stimpson, CFACo-Chief Investment Officer Portfolio Manager





23 Years of Experience





FUND DATA

Ticker	RCKSX		
Net Assets	\$12,708,711.59		
Net Asset Value	\$18.48		
No. of Holdings	29		
° Wtd. Market Cap	\$20.4 Billion		
*Annualized Turnover	52%		
° P/E Ratio	15.9		
° P/B Ratio	2.73		
CUSIP	671081602		
*Gross Expense Ratio	1.57%		
*Net Expense Ratio	1.25%		
Sales Load	None		
Inception Date	12/31/2004		

- † Annualized turnover as of fiscal year ending 10/31/2020.
- * The Advisor has contractually agreed for a period of 1 year from the date of the prospectus to waive all or a portion of its fee for the Fund (and to reimburse expenses to the extent necessary) in order to limit Fund total operating expenses to 1.25%. The total Annual Fund Operating Expense for RCKSX is 1.57%, as of the most recent prospectus.
- ^ Holdings are subject to change.
- ° Weighted Market Capitalization, P/E Ratio, and P/B Ratio as of 3/31/2021.



FUND INVESTMENT STRATEGY

The Rock Oak Core Growth Fund seeks long-term capital appreciation through investment in companies between \$5 billion and \$20 billion in market capitalization. The Fund is dual-concentrated, investing in a select set of sectors and usually holding between 35 to 50 stocks.

INVESTMENT APPROACH

The investment team utilizes a combined top-down analysis and bottom-up stock selection approach. The top-down macroeconomic analysis takes into consideration long-term themes, such as globalization, demographics, productivity and innovation. The bottom-up stock selection process involves looking for individual companies with earnings growth potential that exceeds the overall market. The portfolio managers evaluate a number of different attributes, including the company's specific market opportunity, fundamentals, management track record, and commitment to shareholder interests.

FUND PERFORMANCE (as of March 31, 2021)

	Quarter	1 Year *	3 Year*	5 Year *	10 Year*
Rock Oak Core Growth Fund	7.88%	56.68%	9.94%	14.82%	10.09%
Morningstar US Midcap TR	8.01%	, 0.00,0	15.44%	15.50%	12.95%
Lipper Multi-Cap Core	6.87%	59.90%	14.02%	14.31%	11.90%
Lipper Quartile Ranking		3	4	2	4
Lipper Rank / # Funds		386/651	532/584	248/517	309/355

Lipper does not guarantee the accuracy of this information. Lipper rankings are based on total return excluding sales charges.

The performance data quoted represents past performance. Past performance does not guarantee future results. The investment return and principal value of an investment will fluctuate so that an Investor's shares, when redeemed, may not be worth more or less than their original cost and current performance may be lower or higher than the performance quoted. For performance data current to the most recent month end, please call 1-888-462-5386.

Source: Lipper, a Thomson Reuters Company.

CONCENTRATED SECTOR ALLOCATION (% of Portfolio)

	RCKSX
Technology	31.81
Cons. Discretionary	21.52
Health Care	17.60
Industrials	8.66
Financials	7.07
Materials	3.22
Energy	2.53
Real Estate	2.38
Communications	1.72
Cash and Other Assets	3.49
Comm. Services	-

47.68%
Top 10 Holdings

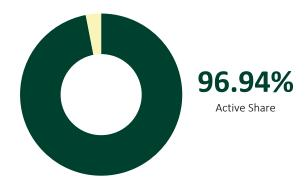
96.94%
Active Share

29
No. of Holdings

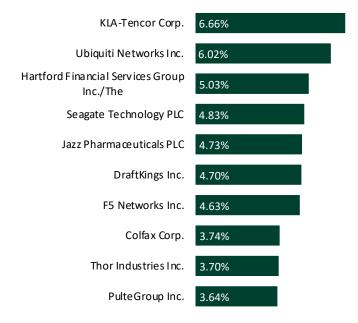
Q1 2021 | RCKSX | Mid-Cap Growth

5 YR RISK/RETURN STATS

Alpha	0.84
Beta	0.90
R2	0.82
Standard Deviation	17.34
Standard Deviation of Index	17.44
Sharpe Ratio	0.79
Active Share	96.94%



CONCENTRATED HOLDINGS (% of Net Assets)



Current and future portfolio holdings are subject to risk.

ABOUT THE ADVISOR

Oak Associates is an investment management firm located in Akron, Ohio. Founded in 1985 by Jim Oelschlager following his success managing the Firestone Company pension plan, Oak has spent the last 35 years focused on U.S equities and uncovering quality growth companies that can rise above market expectations. Throughout this time, Oak has remained committed to the same investment philosophy and process. Our firm invests with a long-term view and employs a fundamentally driven dual-concentrated approach, focusing on both sector and stock level growth opportunities. Unlike board indexes, our approach established meaningful positions in attractive companies only from select sectors. What we own is as important as what we do not own. In an increasingly short-term oriented investment environment, we believe investing for the long term better allows our clients to build wealth, and we are dedicated to discovering and investing in companies with the potential to grow over time and across market cycles.

To determine if this fund is an appropriate investment for you, carefully consider the fund's investment objectives, risk factors, charges and expenses before investing. This and other information can be found in the fund's prospectus, which may be obtained by calling 1-888-462-5386 or visiting our website at www.oakfunds.com. Please read it carefully before investing.

Important Risk Information. Mutual fund investing involves risk, including the possible loss of principal. Funds that emphasize investments in technology generally will experience greater price volatility. There are additional risks associated with investing in a single-sector fund versus a more broadly diversified portfolio, including greater sensitivity to economic, political, or regulatory developments impacting the sector.

Morningstar U.S. Mid-Cap Index – Tracks the performance of U.S. mid-cap stocks that fall between 70th and 90th percentile in market capitalization of the investable universe. In aggregate the Mid-Cap Index represents 20 percent of the investable universe. One cannot invest directly in an index. Lipper Multi-Cap Core Funds – Funds that, by portfolio practice, invest in a variety of market capitalization ranges without concentrating 75% of their equity assets in any one market capitalization range over an extended period of time. Multi-cap core funds typically have average characteristics compared to the S&P SuperComposite 1500 Index.

Rock Oak Core Growth Fund (the "Fund") is not sponsored, endorsed, sold or promoted

by Morningstar, Inc. or any of its affiliates (all such entities, collectively, "Morningstar Entities"). The Morningstar Entities make no representation or warranty, express or implied, to individuals who invest in the Fund or any member of the public regarding the advisability of investing in equity securities generally or in the Fund in particular or the ability of the Fund to track the Morningstar Indices or general equity market performance. THE MORNINGSTAR ENTITIES DO NOT GUARANTEE THE ACCURACY AND/OR THE COMPLETENESS OF THE FUND OR ANY DATA INCLUDED THEREIN AND MORNINGSTAR ENTITIES SHALL HAVE NO LIABILITY FOR ANY ERRORS, OMISSIONS, OR INTERRUPTIONS THEREIN.

Alpha - Measure of risk-adjusted performance. Beta - A quantitative measure of the volatility of a given stock relative to the overall market. R2 - A correlation measure between daily returns on the stock and the index's average returns. Standard Deviation - A measure of a security's stability over a given period of time. Sharpe Ratio - Measures risk-adjusted performance. Active Share - a measure of the percentage of stock holdings in a manager's portfolio that differs from the benchmark index. ° P/B Ratio - Represents equity securities within the Fund's portfolio, and is not intended to demonstrate Fund growth, income earned by the Fund, or distributions made by the Fund. ° P/E Ratio - A valuation ratio of a company's current share price compared to its per-share earnings. Turnover - The number of shares traded for a period as a percentage of the total shares in a portfolio or of an exchange.

Oak Associates Funds are distributed by Ultimus Fund Distributors, LLC. Ultimus Fund Distributors, LLC and Oak Associates Funds are separate and unaffiliated. CFA is a registered trademark of the CFA Institute.